

Trello for collaboration



What we'll cover today

- ✓ Some Trello use cases
- ✓ Trello demos key basic features
- ✓ Hands on time on your own Trello boards

✓ See also <u>Trello getting started guide</u>



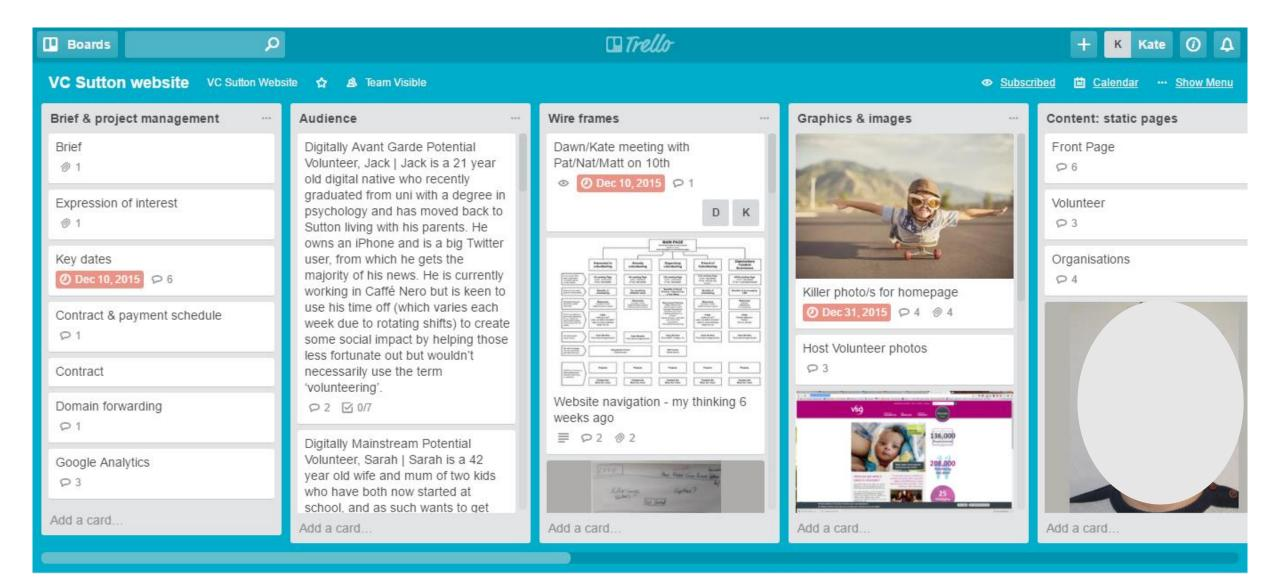
Why Trello

Trello helps you:

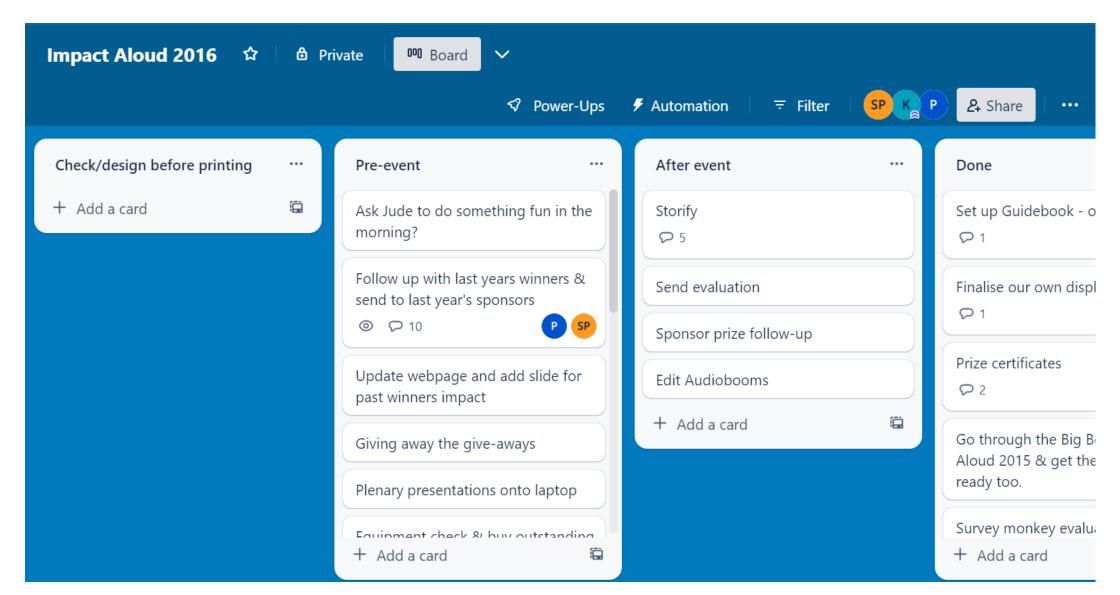
- Break down your projects into smaller tasks
- Assign tasks to people
- ✓ Set deadline dates
- ✓ Upload documents & add links
- Clearly categorise your information
- Cut down on emails (everything in one place)
- ✓ Integrates with other apps
- Enables you to automate workflows



Project management

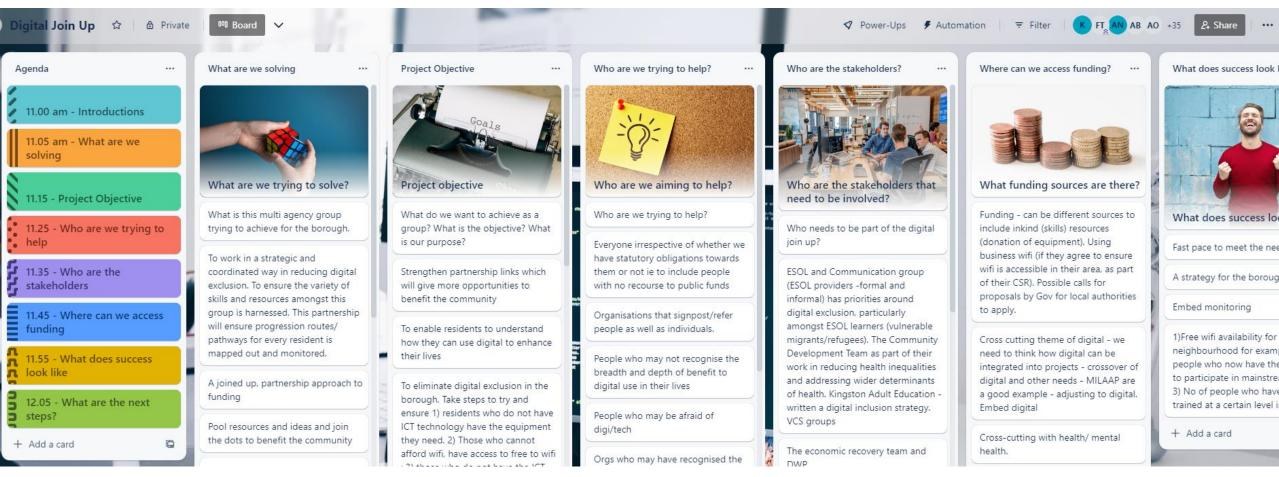


Event planning



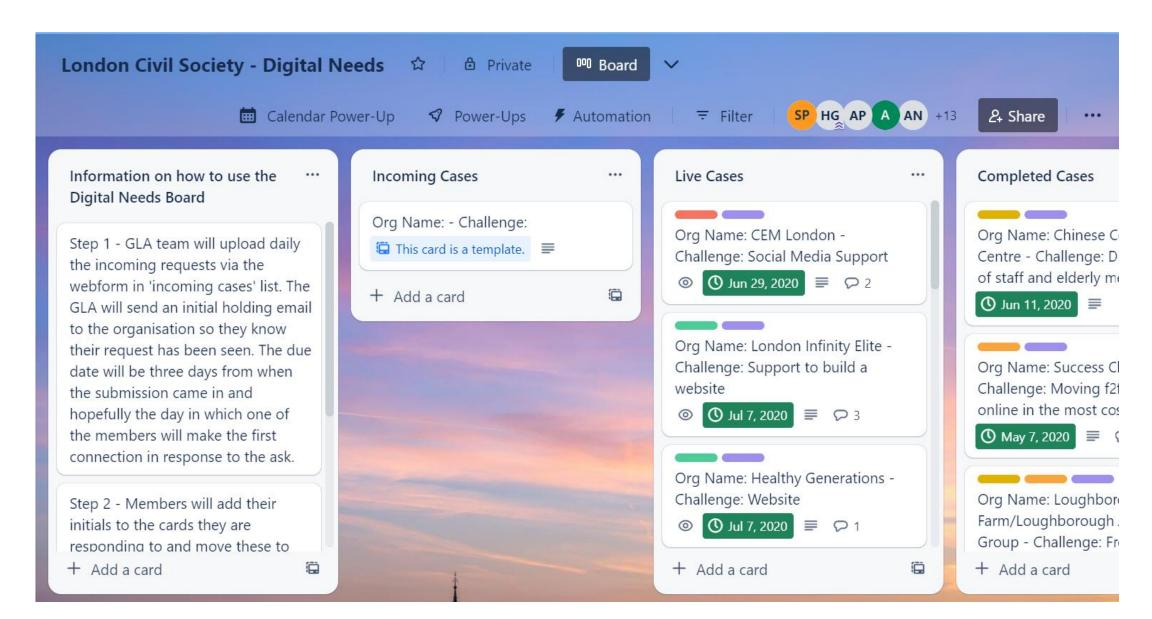


Participatory meeting



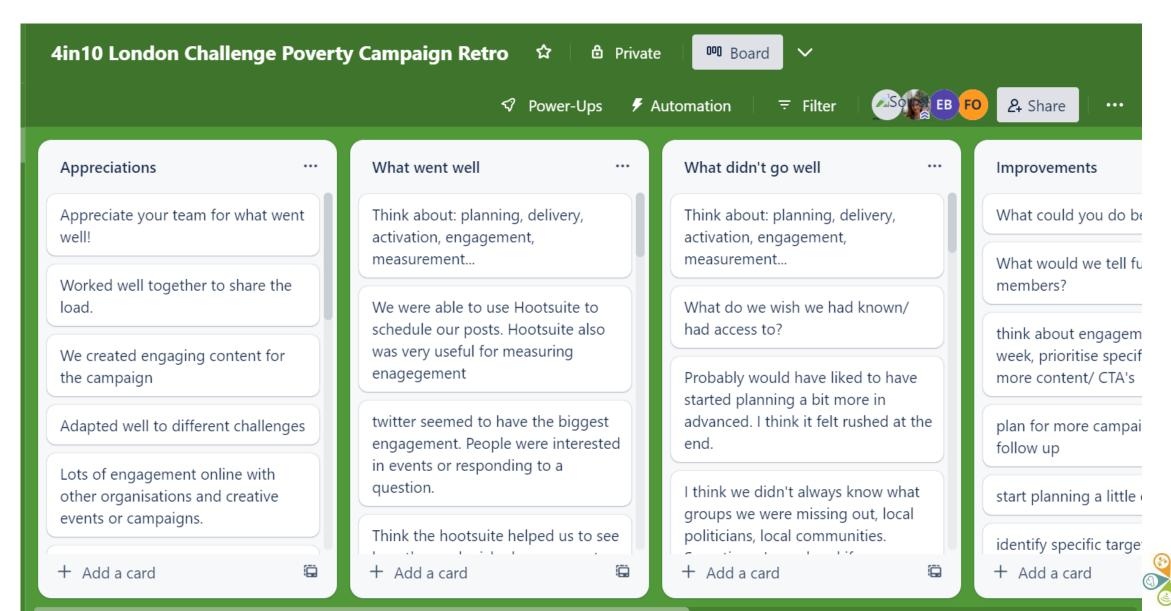


Collaboration & work flow





Retrospectives



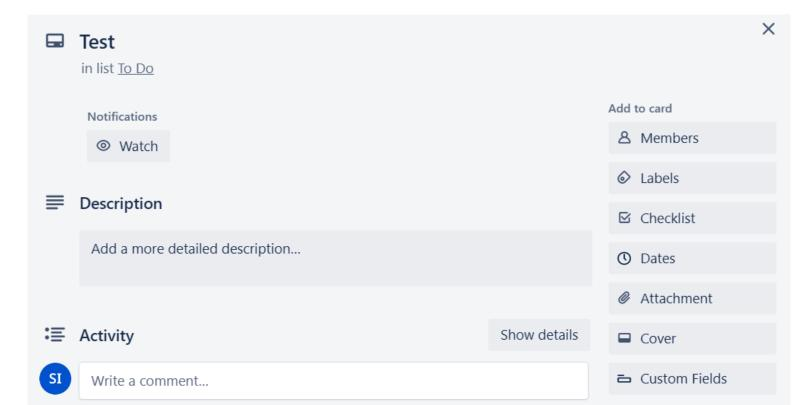
Navigating Trello

- Workspaces
- ✓ Boards
- ✓ Lists
- ✓ Cards
- ✓ Sharing inviting cllabratrs



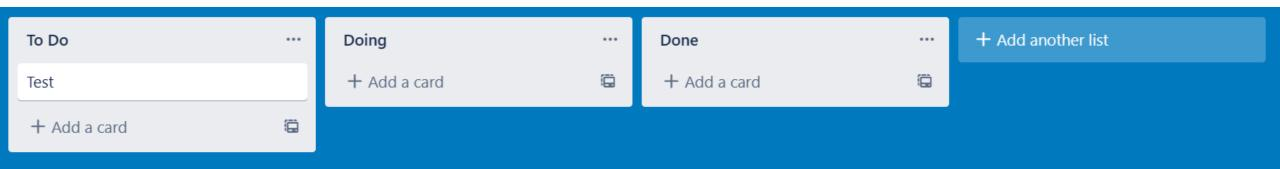
Cards

- ✓ Add your tasks to Cards
- ✓ Add Descriptions, Attachments & Comments
- ✓ Add members (assigning people to tasks)
- ✓ Categorise tasks using Labels and set deadline Dates
- ✓ Breakdown into sub tasks using Checklists



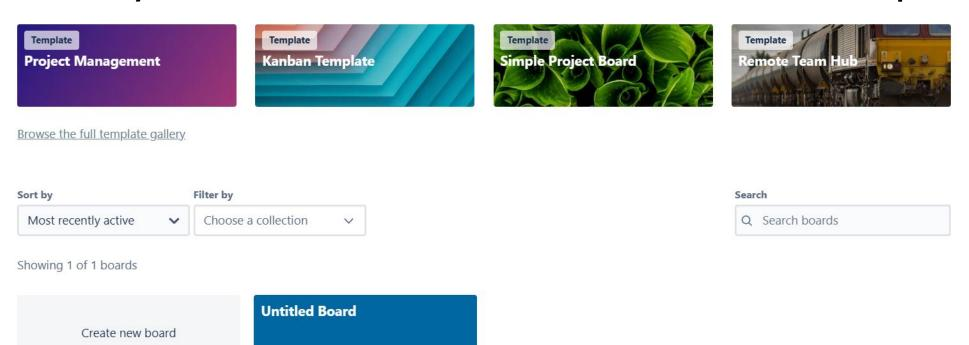
Lists

- ✓Organise your tasks into Lists
- ✓ Rename Lists to suit your scenario
- ✓ Add additional Lists as needed
- ✓ Add cards to Lists
- ✓ Drag and drop from one List to another



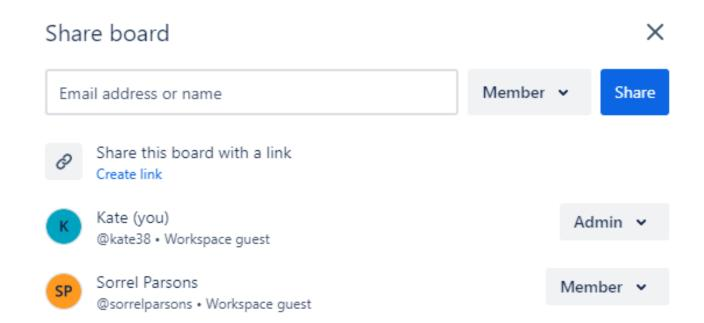
Boards

- ✓ Set up a Board for a specific project
- ✓ The free Trello account includes up to 10 Boards
- ✓ Build yours from scratch or choose a template



Inviting members to your Boards

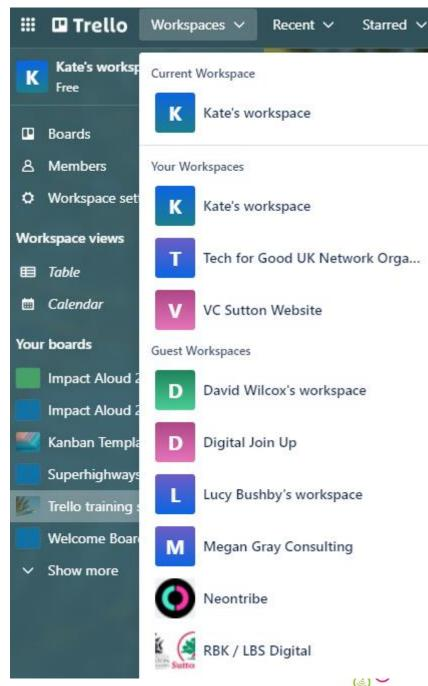
- Click on the Share button (top right)
- ✓ Two ways to share:
 - Inviting specific people (start typing their name)
 - Share the board via a link (anyone with the link can join)





Workspaces

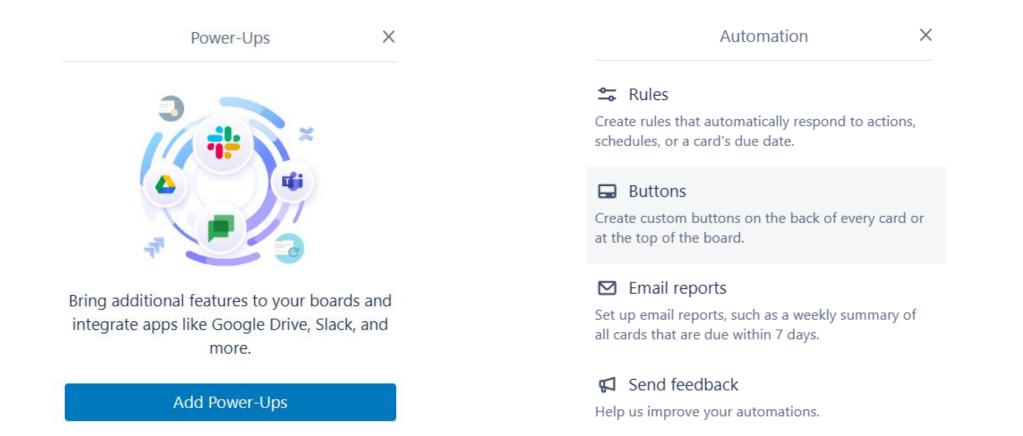
- A Workspace is linked to a Trello account and is where all your Boards sit
- ✓ In the Workspaces drop down, you'll see other Workspaces you have been invited to join
- Here you can switch between Workspaces as necessary
- ✓ You can also invite people to join your Workspace and then select them to join specific boards





Next steps

✓You can integrate Trello with other apps you user and automate workflows using the Power-Ups & Automation functions



Plans & upgrades

- ✓ Free plan is free for individuals and teams to use and create up to 10 boards
- ✓ Upgrade to Standard (£48 per user per year) to unlock additional features such as:
 - ✓ Different Views Calendar view, Table view etc
 - ✓ Assign sub task in Checklists to specific people
- ✓ See accounts, features lists and pricing here
- ✓ Charities registered with the Charity Commission, or for tax exemption with HMRC as a charity, are eligible for a 75% discount apply here



Digital Foundations programme

There are many ways we can help small community organisations make sound choices about the digital tools and technology they use.







Communications made easy

Raise your profile using digital tools to engage supporters and fund your future

Read more »

Digital basics

Work and collaborate online using free and affordable digital tools and technology

Read more »

Websites for communities

Put your website at the heart of your charity or community organisation's story

Read more »

Find out more about the Digital Foundations programme



About Superhighways

Providing tech support to small local charities in London

for over 20 years

- ✓ Support
- ✓ <u>Training</u>
- Consultancy
- Digital inclusion
- ✓ Datawise London
- ✓ See all services
- ✓ E-news sign up







Thank you for listening

Kate, Sorrel & Paul

info@superhighways.org.uk @SuperhighwaysUK

